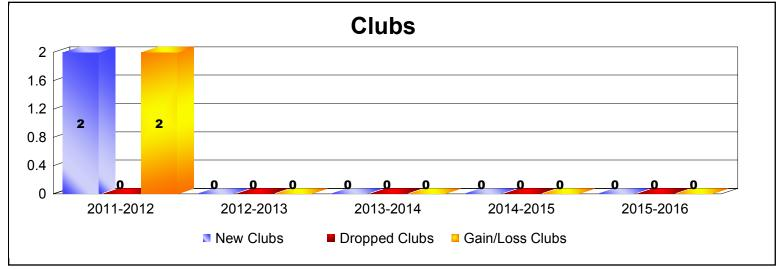
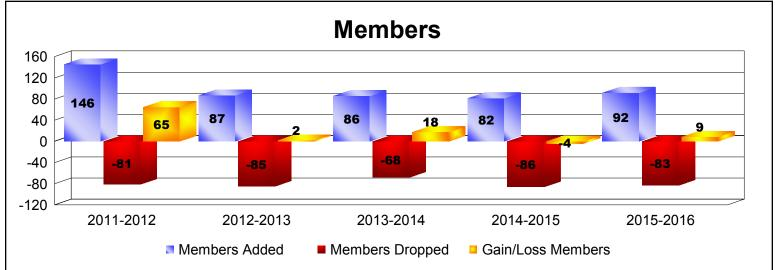
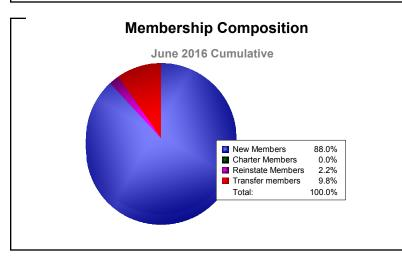
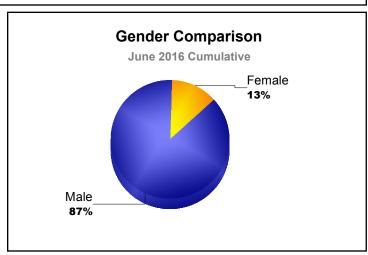
District 111BN As of June 2016 Cumulative

Year	New Clubs	Dropped Clubs	Gain/ Loss Clubs	New Members	Charter Members	Reinstate Members	Transfer Members	Total Member Added	Total Members Dropped	Gain/ Loss Members
2011-2012	2	0	2	83	53	1	9	146	-81	65
2012-2013	0	0	0	83	0	0	4	87	-85	2
2013-2014	0	0	0	80	0	0	6	86	-68	18
2014-2015	0	0	0	77	0	1	4	82	-86	-4
2015-2016	0	0	0	81	0	2	9	92	-83	9
Average	0	0	0	81	11	1	6	99	-81	18









MBR0065 Page 1 of 1 9/15/2016 10:44:13AM